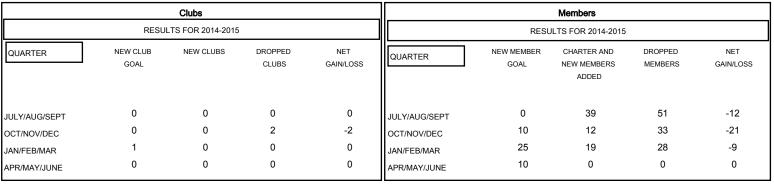


MONTHLY MEMBERSHIP PROGRESS REPORT

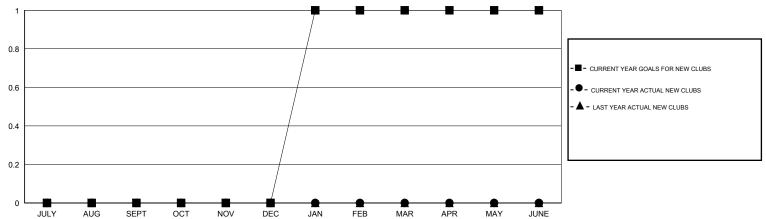
District 26 M1

Results as of: 2/28/2015

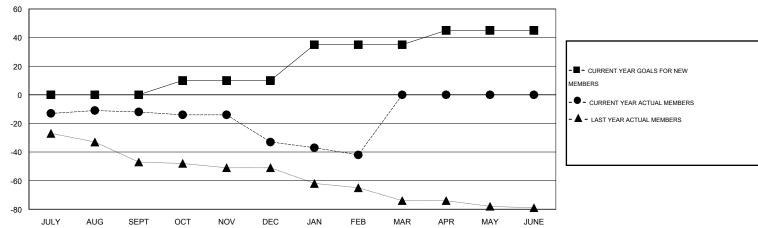
GMT: HAL GRIFFIN LOCATION MISSOURI GMT CA 1



GOALS AND ACTUAL NEW CLUBS CUMULATIVE



GOALS AND ACTUAL MEMBERS CUMULATIVE



DROPPED CLUBS: 2		25 CLUBS OF 46 ADDED 1 OR MORE NEW MEMBERS	MALE	GENDER DISTRIBUTION MALE 915 (77.81%) FEMALE 261 (22.19%)	
DROPPED MEMBERS			FEWALE	201 (22.1070)	
DECEASED CLUB CANCELLED	9 23	CLICK HERE FOR HEALTH ASSESSMENT DATA	FAMILY UNIT MEMBERS		169
OTHER	80		HEAD OF HOUSEHOLD		84
TOTAL	112		NON-HEAD OF HOUSEHOLD		85